

2-Port Serial Device Server with up to 3 Ports Managed Ethernet Switch



The RuggedServer[™] RS910 is an industrially hardened serial device server with an integrated, fully managed, Ethernet switch, designed to operate reliably in electrically harsh and climatically demanding environments. The RS910 can be configured with 2 serial ports (RS485/RS422/RS232) and/or up to 3 Ethernet ports (copper of fiber). The RS910 is able to interconnect multiple types of intelligent electronic devices (IEDs) that have different methods of communications. Using the RS910 results in fewer connectivity devices (which reduces overall system costs) and also extends the useful life of existing legacy IEDs (which minimizes capital expenditure for new equipment).

The RS910 provides a high level of immunity to electromagnetic interference and heavy electrical surges typical of environments found in electric utility substations, factory floors or in curb side traffic control cabinets. The RS910 meets or exceeds a wide range of industry standards including IEC 61850, IEEE 1613, IEC 61000-6-2, IEC 61800-3, and NEMA TS-2. The RS910 also features a wide operating temperature range of -40°C to +85°C allowing it to be installed in virtually any location.

The embedded Rugged Operating System (ROS[™]) within the RS910 provides advanced layer 2 and layer 3 networking functions, advanced cyber security features, and a full array of intelligent functionality for high network availability and manageability. Coupled with the ruggedized hardware design, the RS910 is ideal for creating mission-critical, real-time, control applications in any harsh environment.

The RS910 is also backed by RuggedCom's all inclusive five year warranty and unsurpassed technical support.

Features and Benefits

Serial Device Server

- Transmit serial data over an IP network
- 2 Serial Port Interfaces
- RS485/RS422/RS232 (DB9 or RJ45 connectors).
- Serial Fiber Interface (ST) option
- Support for Modbus TCP, DNP 3, TIN serial protocols
- Baud rates up to 230 kbps
- Raw socket mode allows conversion of any serial protocol
- Point-to-point and multi-point modes
- Converts Modbus RTU to Modbus; Multiple Modbus masters
- Converts DNP3.0 to DNP over UDP/TCP

Ethernet Ports

- Integrated fully managed Ethernet Switch
- Up to 3 Fast Ethernet Ports (copper and/or fiber)
- Supports many types of fiber (Multimode, Singlemode)
- Multiple connector types (ST, MTRJ, LC, SC)

Cyber Security

- Multi-level user passwords
- SSH/SSL encryption
- Enable/disable ports, MAC based port security
- Port based network access control (802.1x)
- VLAN (802.1q) to segregate and secure network traffic
- Radius centralized password management
- SNMPv3 encrypted authentication and access security

RuggedRated[™] for Reliability in Harsh Environments

- Immunity to EMI and heavy electrical surges
 - Meets IEEE 1613 (electric utility substations)
 - Exceeds IEC 61850-3 (electric utility substations)
 - Exceeds IEC 61800-3 (variable speed drive systems)
 - Exceeds IEC 61000-6-2 (generic industrial)
 - Exceeds NEMA TS-2 (traffic control equipment)
- -40°C to +85°C operating temperature
- no fans or moving parts for improved reliability
- 20 AWG galvanized steel enclosure
- DIN or panel mounting options

Rugged Operating System (ROSTM) Features

- Simple plug and play operation automatic learning, negotiation, and crossover detection
- RSTP (802.1D-2004) and Enhanced Rapid Spanning Tree (eRSTP[™]) network fault recovery (<5ms)
- Quality of Service (802.1p) for real-time traffic
- VLAN (802.1q) with double tagging and GVRP support
- Link aggregation (802.3ad)
- IGMP Snooping for multicast filtering
- Port Rate Limiting and Broadcast Storm Limiting
- Port configuration, status, statistics, mirroring, security
- Loss of link management on fiber ports
- SNTP time synchronization (client and server)

Universal Power Supply Options

- Fully integrated power supply
- Universal high-voltage range: 88-300VDC or 85-264VAC
- Dual low-voltage DC inputs: 24VDC (9-36VDC) or 48VDC (36-72VDC)
- Terminal blocks for reliable maintenance free connections
- CSA/UL 60950 safety approved to +85°C

ISO 9001:2000 CERTIFIED

RUGGEDCOM



RuggedServer™ RS910





2-Port Serial Device Server with up to 3 Ports Managed Ethernet Switch

ROS™ Features



Serial IP Encapsulation

Many 'legacy' devices (RTU, PLC, IED, etc.) only support serial communications via RS232, RS422 or RS485. ROS[™] encapsulates the serial data within a TCP connection allowing these devices to be reached via an IP network. A wide range of baud rates, frame packetization options, and diagnostics allows any serial protocol to function. The RS416 has specific support for the following serial protocols:

- Raw Socket serial encapsulation
- Modbus TCP (client and server)
- DNP 3
- WIN and TIN
- Microlok

MODBUS TCP

The Modbus protocol is ubiquitous in the industrial control and automation world. ROS converts Modbus RTU master/slave serial data packets to Modbus TCP client/server packets for transmission over an IP network. This allows communications to Modbus RTU slaves via Ethernet and allows multiple masters to poll the same slave device.

Cyber Security

Cyber security is an urgent issue in many industries where advanced automation and communications networks play a crucial role in mission critical applications and where high reliability is of paramount importance. Key ROS[™] features that address security issues at the local area network level include:

- Passwords Multi-level user passwords secures switch against unauthorized configuration
- SSH / SSL Extends capability of password protection to add encryption of passwords and data as they cross the network
- Enable / Disable Ports Capability to disable ports so that traffic can not pass
- 802.1q VLAN Provides the ability to logically segregate traffic between predefined ports on switches
- MAC Based Port Security The ability to secure ports on a switch so only specific Devices / MAC addresses can communicate via that port
- 802.1x Port Based Network Access Control The ability to lock down ports on a switch so that only authorized clients can communicate via this port
- **Radius** Provides centralized password management
- SNMPv3 encrypted authentication and access security

The ROS[™] cyber security features are included to help address the various industry specific security standards such as NERC CIP, ISA S99, AGA 12, IEC 62443, ISO 17799:2005 and PCSRF SPP-ICS.

Enhanced Rapid Spanning Tree Protocol (eRSTP™) RuggedCom eRSTP allows the creation of fault-tolerant ring and mesh Ethernet networks that incorporate redundant links System[™] that are 'pruned' to prevent loops. eRSTP yields worst-case fault recovery1 of 5ms times the 'bridge diameter' and allows rings of up to 80 switches. For example, a ring of ten switches will have fault recovery times under 50ms. eRSTP implements both STP and RSTP to ensure interoperability with commercial switches unlike other proprietary 'ring' solutions.

Quality of Service (IEEE 802.1p)

Some networking applications such as real-time control or VoIP (voice over IP) require predictable arrival times for Ethernet frames. Switches can introduce latency in times of heavy network traffic due to the internal queues that buffer frames and then transmit on a first come first serve basis. ROS[™] supports 'Class of Service' in accordance with IEEE 802.1p that allows time critical traffic to jump ahead to the front of the queue thus minimizing latency and reducing jitter to allow such demanding applications to operate correctly. ROS[™] allows priority classification by port, tags, MAC address, and IP type of service (TOS).

A configurable "weighted fair queuing" algorithm controls how frames are emptied from the queues.

VLAN (IEEE 802.1q)

Virtual local area networks (VLAN) allow the segregation of a physical network into separate logical networks with independent broadcast domains. A measure of security is provided since hosts can only access other hosts on the same VLAN and traffic storms are isolated. ROS[™] supports 802.1q tagged Ethernet frames and VLAN trunks. Port based classification allows legacy devices to be assigned to the correct VLAN. GVRP support is also provided to simplify the configuration of the switches on the VLAN.

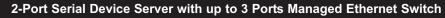
Link Aggregation (802.3ad)

The link aggregation feature provides the ability to aggregate several Ethernet ports into one logical link (port trunk) with higher bandwidth. This provides an inexpensive way to set up a high speed backbone to improve network bandwidth. This feature is also known as "port trunking", "port bundling", "port teaming", and "ethernet trunk".

IGMP Snooping

ROS uses IGMP snooping (Internet Group Management Protocol v1&v2) to intelligently forward or filter multicast traffic streams (e.g. MPEG video) to or from hosts on the network. This reduces the load on network trunks and prevents packets from being received on hosts that are not involved. ROS[™] has a very powerful implementation of IGMP snooping that:

1 eRSTP fault recovery times may be approximated as follows: For 100 Mbps, fault recovery performance is <5ms/hop For 1,000 Mbps, fault recovery performance is <5ms/hop + 20ms





ROS™ Features



- Can be enabled on a per VLAN basis.
- Detects and filters all multicast streams regardless of whether subscribers exist.
- Supports "router-less" operation by supporting an 'active" mode.
- Restores traffic streams immediately after an RSTP topology change.

SNMP (Simple Network Management Protocol)

SNMP provides a standardized method for network management stations the ability to interrogate devices from different vendors. SNMP versions supported by ROS™ are v1, v2c, and v3. SNMPv3 in particular provides security features (such as authentication, privacy, and access control) not present in earlier SNMP versions. ROS™ also supports numerous standard MIBs (Management Information Base) allowing for easy integration with any network management system (NMS). A feature of SNMP supported by ROS™ is the ability to generate "traps" upon system events. A NMS can record traps from multiple devices providing a powerful network troubleshooting tool. RuggedVueTM is RuggedCom's NMS that provides graphical visualization of the network and is fully integrated with all RuggedCom products.

SCADA and Industrial Automation

ROS[™] contains features that optimize network performance and simplify switch management based on the unique requirements found in SCADA and industrial automation applications. Features such as Modbus TCP management for retrieval of switch data using the ubiquitous Modbus protocol and DHCP Option 82, a Rockwell Automation ODVA requirement for IP address assignment based on the location of the end device, provide capabilities not found in typical "commercial" or "office grade" Ethernet switches.

Port Based Network Access Control (802.1x)

ROS[™] supports the IEEE 802.1x standard that defines a mechanism for port-based network access control which provides a means of authenticating and authorizing devices attached to LAN ports.

Port Rate Limiting

ROS[™] supports configurable rate limiting per port to limit unicast and multicast traffic. This can be essential to managing precious network bandwidth for service providers. It also provides edge security for denial of service (DOS) attacks.

Broadcast Storm Filtering

Broadcast storms wreak havoc on a network and can cause attached devices to malfunction. This could be disastrous on a network with mission critical equipment. ROS™ limits this by filtering broadcast frames with a user-defined threshold.

Port Mirroring

ROS[™] can be configured to duplicate all traffic on one port to a designated mirror port. When combined with a network analyzer, this can be a powerful troubleshooting tool.

Port Configuration and Status



ROS™ allows individual ports to be 'hard' configured for speed, duplex, auto-negotiation, flow control and more. This allows proper connection with devices that do not negotiate or have unusual settings. Detailed status of ports with alarm and SNMP trap on link problems aid greatly in system troubleshooting.

Port Statistics and RMON (Remote Monitoring)

ROS[™] provides continuously updating statistics per port that provide both ingress and egress packet and byte counters as well as detailed error figures. Also provided is full support for the RMON statistics, history, alarms, and event groups. RMON allows for very sophisticated data collection, analysis and detection of traffic patterns.

Event Logging and Alarms

ROS[™] records all significant events to a non-volatile system log allowing forensic troubleshooting. Events include link failure and recovery, unauthorized access, broadcast storm detection, and self-test diagnostics among others. Alarms provide a snapshot of recent events that have yet to be acknowledged by the network administrator. An external hardware relay is de-energized during the presence of critical alarms allowing an external controller to react if desired.

HTML Web Browser and Telnet User Interfaces

ROS[™] provides a simple, intuitive user interface for configuration and monitoring via a standard graphical web browser or via Telnet. All system parameters include detailed on-line help to make setup a breeze. ROS[™], presents a common look and feel and standardized configuration process allowing easy migration to other RuggedCom managed products.

Configuration via ASCII Text File

All configuration parameters are stored in an ASCII formatted text file that can easily be transferred via TFTP or Xmodem. The configuration file can be saved for backup purposes and easily manipulated by a text editor. The same text file can be downloaded to the switch at a later date in order to re-configure or restore a previous configuration.

Command Line Interface (CLI)

A command line interface can be used in conjunction with remote shell to automate data retrieval, configuration updates, and firmware upgrades. A powerful SQL-like capability allows expert users the ability to selectively retrieve or manipulate any parameters the device has to offer.



2-Port Serial Device Server with up to 3 Ports Managed Ethernet Switch

EMI and Environmental Type Tests

Test				NEMA TS-2 R	Requirements				
	Test		Description			Levels		Performance Criteria*	
TS-2 1998, Section 2, para 2.2.7.3		Temperatu	Temperature: Low Temperature/Low Voltage		89.0 VAC @ -34°C				
TS-2 1998, Section 2, para 2.2.7.4		Temperature: Low Temperature/High Voltage		135.0VAC @ -34°C		EUT Continued to function properly durin and following all temperature and humidit testing			
TS-2 1998, Section 2, para 2.2.7.5		Temperature: High Temperature/High Voltage		135.0VAC @ + 75°C					
TS-2 1998, Section 2, para 2.2.7.6		Temperature: High Temperature/Low Voltage		89.0VAC @ + 75°C					
TS-2 1998, Section 2 para. 2.2.8.4		Vibration Endurance Test		0.5g @ 30Hz for 1hr on all three planes		EUT functioned properly following test pro- cedure. No physical damage.			
TS-2 1998, Section 2, para 2.1.10		Mechanical Shock		+/-10g half sine wave for 11msec on all three planes		EUT functioned properly following test pro cedure. No physical damage.			
TS-2 1992, Section 2, para. 2.1.6.1		Electrical Transients: High Repetition Noise (AC Terminals)		One +/-300VDC pulse every other cycle once every 3 seconds across 360 ° of line cycle (2500W peak)		EUT functioned properly during and follow ing test procedure. No damage			
TS-2 1998, Section 2 para. 2.1.6.2		Electrical Transients: Low-Repetition High Energy (AC Terminals		One +/-600VDC pulse every second, ran- domly distributed across 360 ° of line cycle. Ten pulses total.		EUT functioned properly during and follov ing test procedure. No damage			
TS-2 1998, Section 2, p	oara 2.1.7	Electrical Transients: I/O Terminals		One +/-300VDC pulse every second, mini- mum 5 pulses per port		EUT functioned properly during and follow ing test procedure. No damage			
TS-2 1992, Section 2, para. 2.1.8		Electrical Transients: Nondestruct Transient Immunity (AC Terminals)		One +/-1000VDC pulse every two seconds, 3 per each polarity.		EUT functioned properly following test procedure. No damage			
				, ,	Immunity for Inc	· ·	vironments		
Test		Desci	ription		Levels		RuggedCon		Performance Criteria*
IEC 61000-4-2		SD		ure Contact	+/- 4k\		+/- 8		В
120 01000-4-2	L.	30	Encl	losure Air	+/- 8k\	/	+/- 1	5kV	В
IEC 61000-4-3	Radia	ted RFI	Enclo	sure ports	10 V/m, 80 to 1	1000Mhz	20\	//m	A
	1		Sig	nal ports	+/- 1kV @	5kHz	+/- 4kV @ 2.5kHz		В
IEC 61000-4-4	Burst (Fas	t Transient)	DCP	ower ports	+/- 2kV @	5kHz	+/- 4kV		В
	Durot (i do	t francionty		Power ports	+/- 2kV @		+/- 4kV +/- 4kV		B
			A.C. F	ower pons	+/- 2KV @	ЭКПИ			В
	Surge		Sigi	nal ports	+/- 1kV line-t	o-earth	+/- 2kV line-to-earth, +/- 2kV line-to-line		В
IEC 61000-4-5			D.C P	ower ports	+/- 0.5kV line-to		+/- 4kV line-to-earth, +/- 2kV line-to-line +/- 4kV line-to-earth, +/- 2kV		В
			A.C. F	Power ports	+/- 2kV line-to-ea line-to-li		+/- 4KV line-to- line-to		В
	Induced (Conducted) RFI		Sigi	nal ports	10V @ 0, 5-8	80 MHz 10V @ 0, 5		5-80 MHz	A
IEC 61000-4-6				ower ports	10V @ 0, 5-8		10V @ 0, 5-80 MHz		A
				Power ports			5-80 MHz	A	
				ground ports	40		10V @ 0, 5-80 MHz 40 A/m continuous, 1000		A
IEC 61000-4-8	Magnetic Field		Enclosure ports		30 A/m @ 50, 60 Hz 30% reduction for 0.5		A/m for 1s		A
IEC 61000-4-11	Voltag	e Dips A.C. F		ower ports	period		30% for 1 period 100% for 5 periods, 100%		В
			Oireal aarta		periods 2kVac		for 50 periods 2kVac		C
	Dielectric Strength		Signal ports		(Fail-Safe Relay output)		(Fail-Safe Relay output)		N/A N/A
IEC 60255-5			D.C. Power ports		2kVac 2kVac		2kVac 2kVac		N/A N/A
	H.V. Impulse		A.C. Power ports		5kV		5kV		N/A N/A
			Signal ports D.C. Power ports		(Fail-Safe Relay output) 5kV		(Fail-Safe Relay output) 5kV		N/A
IEC 60255-5			A.C. Power ports		5kV		5kV		N/A
IEC 60255-5			,		al Type Tests				
IEC 60255-5	<u> </u>			LINIOIIIIeit			Test Levels		
			Descri				Test Levels		Severity Levels
Test		Cold Temperat	Descri	iption			Test Levels		Severity Levels
Test IEC 60068-2-1		Cold Temperat		<mark>iption</mark> Tes	t Ad	-4	0°C, 16 Hours		N/A
Test IEC 60068-2-1 IEC 60068-2-2	L	Dry Heat	ure	<mark>iption</mark> Tes Tes	t Ad t Bd	-4 +8 95%	0°C, 16 Hours 35°C, 16 Hours (non-condensin	g),	N/A N/A
Test IEC 60068-2-1	Humi		ure	iption Tes Tes Tes Tes Test	t Ad	-4 +8 95% 5 2g	0°C, 16 Hours 35°C, 16 Hours		N/A

www.RuggedCom.com

5



2-Port Serial Device Server with up to 3 Ports Managed Ethernet Switch

Technical Specifications

Power Supply

- Power Consumption: 10W MAX
- 24VDC: 9-36 VDC, 0.4A
- 48VDC: 36-72 VDC, 0.2A
- HI Voltage AC/DC: 88-300VDC, 85-264VAC, 0.1A

Critical Alarm Relay

■ Form-C failsafe contact relay: 1A@30VDC

Physical

- Height: 7.4"
- Width: 2.6"
- Depth: 5.0"
- Weight: 2.7lbs
- Ingress Protection: IP40 (1mm objects)
- Enclosure: 20 AWG galvanized steel enclosure
- Mounting: DIN rail or panel mounted

Switch Properties

- Switching method: Store & Forward
- Switching latency: 8 us (100Mbps)
- Switching bandwidth: 1.8Gbps
- MAC address table size: 16kbytes
- Priority Queues: 4
- Frame buffer memory: 1 Mbit
- VLANs: 64
- IGMP and static multicast groups: 256
- Port rate limiting: 128kbps, 256, 512, 4, 8Mbps
- No head of line blocking

Approvals

- Hazardous Locations: Class 1, Division 2
- ISO: Designed and manufactured using a ISO9001: 2000 certified quality program
- CE Marking
- Emissions: FCC Part 15 (Class A), EN55022 (CISPR22 Class A)
- Safety: cCSAus (Compliant with CSA C22.2 No. 60950, UL 60950, EN60950)
- Laser Eye Safety (FDA/CDRH): Complies with 21 CFR Chapter1, Subchapter J.

Warranty

5 Years-Applicable to design or manufacturing related product defects.

Network Management

- ROSVue HTTP graphical web-based
- SNMP v1, v2c, v3
- Telnet, VT100
- Command Line Interface (CLI)

IEEE Compliance

- 802.3-10BaseT
- 802.3u-100BaseTX, 100BaseFX
- 802.3x-Flow Control
- 802.3z-1000BaseLX
- 802.3ab-1000BaseTX
- 802.3ad-Link Aggregation
- 802.1D-MAC Bridges
- 802.1D-Spanning Tree Protocol
- 802.1p-Class of Service
- 802.1q-VLAN Tagging
- 802.1D-2004-Rapid Spanning Tree Protocol
- 802.1x-Port Based Network Access Control

IETF RFC Compliance

- RFC768-UDP
- RFC783-TFTP
- RFC791-IP
- RFC792-ICMP
- RFC793-TCP
- RFC826-ARP
- RFC854-Telnet
- RFC894-IP over Ethernet
- RFC1112-IGMP v1
- RFC1519-CIDR
- RFC1541-DHCP (client)
- RFC2030-SNTP
- RFC2068-HTTP
- RFC2236-IGMP v2
- RFC2284-EAP
- RFC2475-Differentiated Services
- RFC2865-Radius
- RFC3414-SNMPv3-USM
- RFC3415-SNMPv3-VACM

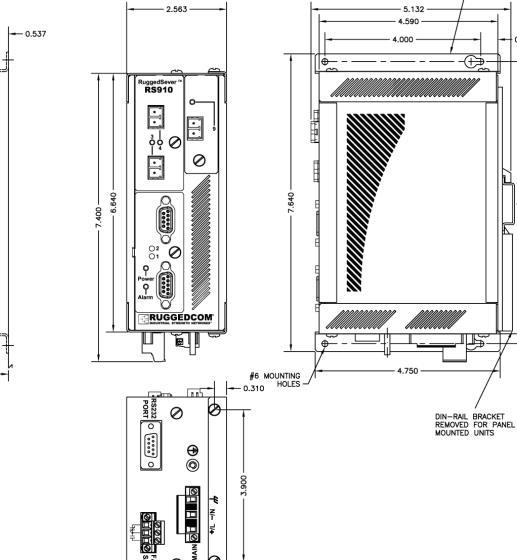
IETF SNMP MIBS

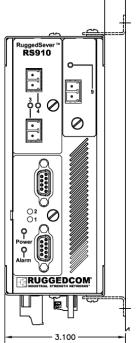
- RFC1493-BRIDGE-MIB
- RFC1907-SNMPv2-MIB
- RFC2012-TCP-MIB
- RFC2013-UDP-MIB
- RFC2578-SNMPv2-SMI
- RFC2579-SNMPv2-TC
- RFC2819-RMON-MIB
- RFC2863-IF-MIB
- draft-ietf-bridge-rstpmib-03-BRIDGE-MIB
- draft-ietf-bridge-bridgemib-smiv2-03-RSTP-MIB
- IANAifType-MIB



Fiber Specifications and Mechanical Drawing

Fiber Optical Specifications								
Parameter	Fiber Port Type							
Mode	Multimode	Singlemode						
Connectors	MTRJ / ST / SC / LC	LC / SC / ST						
Typical Dist. (km)	2	20	50	90				
Optical Wavelength (nm)	1310	1310						
Cable SizeCore/Cladding (um)	50 or 62.5/125	8 or 9/125						
Tx Power (dBm)	Tx Power (dBm) -15.7		-2.5	2.5				
Rx Sensitivity (dBm) -33.5		-32	-37	-39				
Typical Budget (dB)	17	16.5	34.5	41.5				
	Longer segment lengths dep	endent on fiber specifications. Con	sult factory for further details.	-				





7

PANEL MOUNT BRACKET

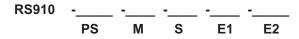
0.440

7.240

3.3



Order Code



- PS: Power Supply
- 24 = 24 VDC (9-36 VDC)
- 48 = 48 VDC (36-72 VDC)
- HI = 85-264VAC or 88-300VDC

M: Mounting options

- D = Din Rail
- P = Panel Mounting
- N = None

S: Serial Port Options

- XX = None
- S1 = 2 x RS232/422/485 DB9
- S2 = 2 x RS232/422/485 RJ45
- S3 = 2 x Fiber 850nm ST

E1: Ethernet Ports Options

- XXXX = No Ethernet ports
- TX01 = 2 x 10/100TX RJ45
- FL01 = 2 x 10FL Multimode, 850 nm, ST connectors
- FX01 = 2 x 100FX Multimode, 1300 nm, ST connectors
- FX02 = 2 x 100FX Multimode, 1300 nm, SC connectors
- FX03 = 2 x 100FX Multimode, 1300 nm, MTRJ connectors
- FX11 = 2 x 100FX Multi mode, 1300nm, LC connectors
- FX04 = 2 x 100FX Singlemode, 1300 nm, ST connectors, 20km
- FX05 = 2 x 100FX Singlemode, 1300 nm, SC connectors, 20km
- FX06 = 2 x 100FX Singlemode, 1300 nm, LC connectors, 20km
- FX07 = 2 x 100FX Singlemode, 1300 nm, SC connectors, 50km
- FX08 = 2 x 100FX Singlemode, 1300 nm, LC connectors, 50km
- FX09 = 2 x 100FX Singlemode, 1300 nm, SC connectors, 90km
- FX10 = 2 x 100FX Singlemode, 1300 nm, LC connectors, 90km

E2: Ethernet Ports Options

- XX = No port
- TX = 1 x 10/100BaseTX
- MJ = 1 x 100BaseFX Multimode, MTRJ connector
- MC = 1 x 100BaseFX Multimode, SC connector
- MT = 1 x 100BaseFX Multimode, ST connector
- ML = 1 x 100BaseFX Multimode, LC connector
- T2 = 1 x 100BaseFX Multimode, ST connector, 20km
- L2 = 1 x 100BaseFX Singlemode, LC connector, 20km
- L5 = 1 x 100BaseFX Singlemode, LC connector, 50km
- L9 = 1 x 100BaseFX Singlemode, LC connector, 90km
- C2 = 1 x 100BaseFX Singlemode, SC connector, 20km
- C5 = 1 x 100BaseFX Singlemode, SC connector, 50km
- C9 = 1 x 100BaseFX Singlemode, SC connector, 90km



RuggedCom Inc. 30 Whitmore Road Woodbridge, Ontario, Canada L4L 7Z4

Tel: (905) 856-5288 Fax: (905) 856-1995 Toll Free: (888) 264-0006 Technical Support Center: (866) 922-7975 or (954) 922-7975

© 2007 RuggedCom Inc. RuggedSwitch is a trademark of RuggedCom Inc. Ethernet is a trademark of the Xerox Corporation. Patent Pending. All specifications in this document are subject to change without notice. Rev 1-D

For additional information on our products and services, please visit our website at: wwwRuggedCom.com